

J.P. Morgan Healthcare Conference 2022

Gary Guthart, Ph.D

Chief Executive Officer, Intuitive

12 January 2022

Forward-looking statement

These slides and any accompanying oral presentation by Intuitive Surgical, Inc. contain estimates and forward-looking statements. Actual results may differ materially from those expressed or implied as a result of certain risks and uncertainties. These risks and uncertainties are described in detail in the Company's Securities and Exchange Commission filings. Please do not place undue reliance on these forward-looking statements, which speak only as of the date of this presentation.

Note: Some products shown in this presentation may not yet have obtained regulatory clearances in this country. These products are therefore not for sale in this market. Please check with your local Regulatory contact for current status.

We are driven by improvements to the quadruple aim – first among them are patient outcomes

We envision a future of care that is less invasive and profoundly better, where diseases are identified earlier and treated quickly so patients can get back to what matters most.

INTUITIVE

2022 Int

In 2021 ...

1,500,000+

procedures performed in 2021

3,000+

peer reviewed articles published in 2021

1,300+

da Vinci systems placed in 2021

10,000,000+

procedures performed to date

29,000+ peer reviewed articles published to date

6,700+ da Vinci systems in clinical use

Source: Intuitive 2021 earnings estimate

2021 Commentary

Objectives

Support our customer recovery of surgery during and post pandemic

Advance our launches of SP, Ion, imaging, and analytics including new indications

Outstanding regional performance

Continue to expand clinical, economic and analytical evidence base for key procedures and countries

Challenges

COVID-19 waves caused disruption to diagnostic pipelines, surgery departments and training pipelines

Supply chain and logistics disruption

Areas of strength

Recovery in use of da Vinci systems as COVID impact eased

Capital strength with IDNs standardizing on Generation 4 systems

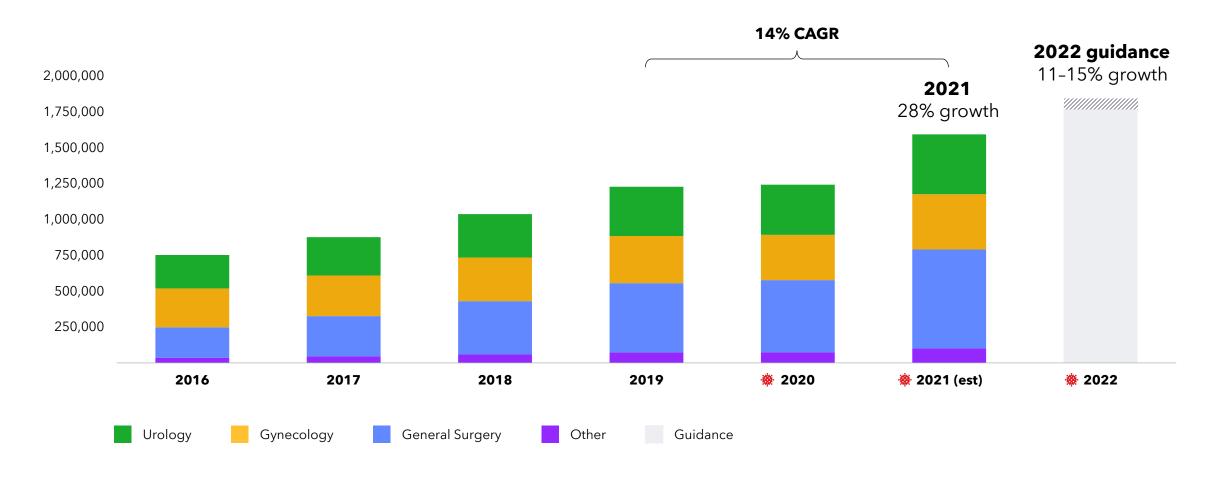
Strong lon progress

Asia Pacific market robustness

Strong NPS scores

Growing ability to capture, curate, and inform action with data

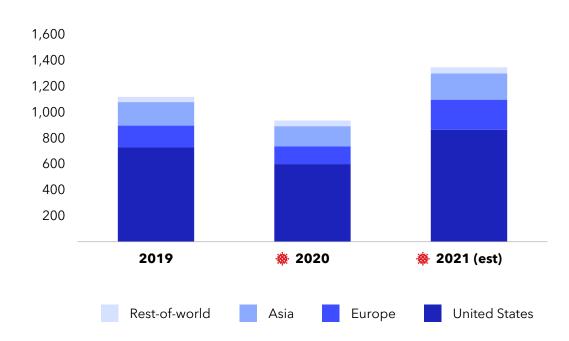
Worldwide procedure trend



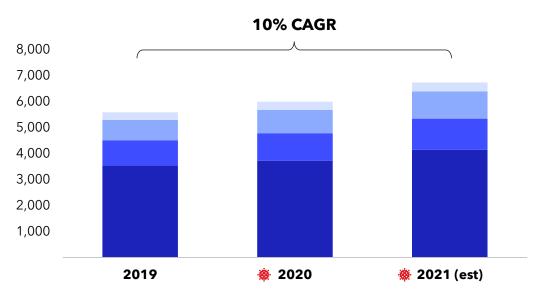
Source: Intuitive 2021 earnings estimate

Worldwide capital trend

System placements

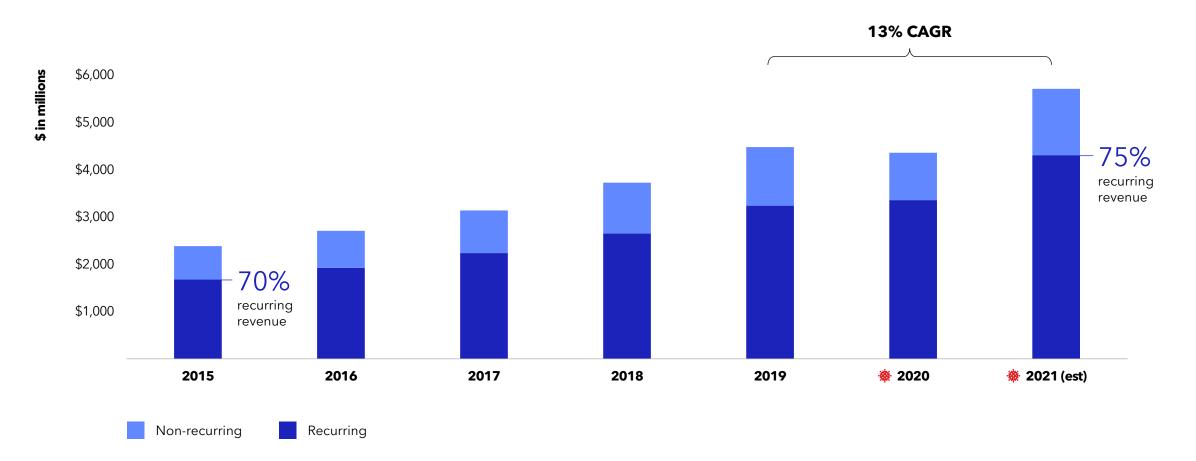


Installed base



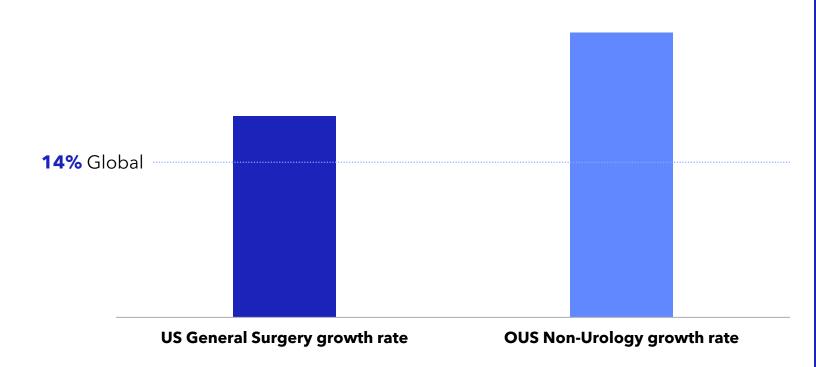
Source: Intuitive 2021 earnings estimate

Revenue trend



Source: Intuitive 2021 earnings estimate

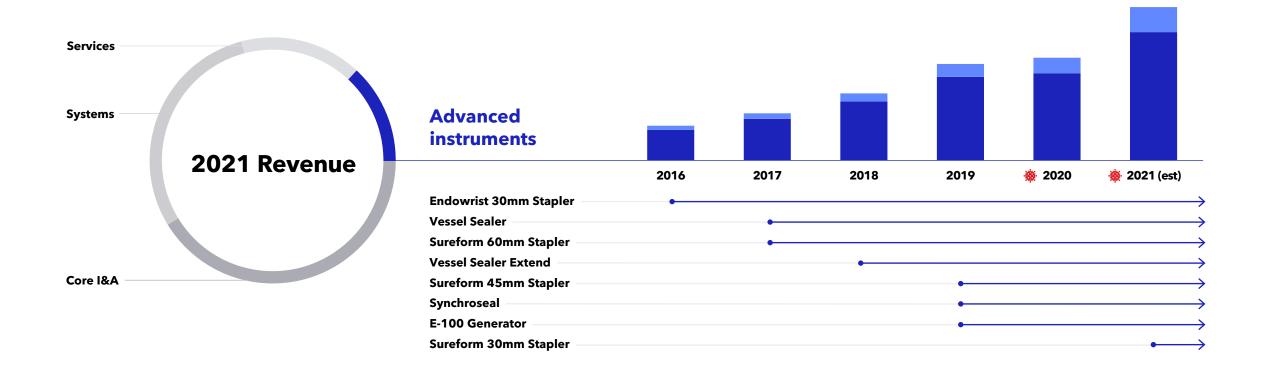
Procedure growth drivers 2019 to 2021 CAGR



Driving factors ...

OUS organization performance Product launches Value offerings Flexible acquisition models Custom hospital analytics

Advanced instrument revenue trend



U.S.: 5-year revenue CAGR of 33%

O.U.S.: 5-year revenue CAGR of 43%

	Intuitive Ecosystem	In 2021
Systems	Design, develop, and produce world-class platforms – da Vinci X, Xi, SP and Ion	6,800+ da Vinci, Ion combined installs to date
Instruments and Accessories	150+ 4th generation instruments & accessories supporting surgical procedures	8 I&A product launches
Regulatory	Nearly 70 representative clinical uses for da Vinci systems	3 ongoing IDE clinical trials
Training / Genesis	Continuously improving care team training and OR consulting	4,500+ trained surgeons; 1,600+ Genesis engagements
Clinical evidence resources	Support and evaluation of clinical database - da Vinci database at 29,000+ articles	3,000+ peer-reviewed articles
Sales and services competencies	Intuitive products in 60+ countries globally	38 countries with a system placement
Market development	Enable surgeon collaboration, market education and payor education	5 new reimbursements
Academics and surgical societies	Substantive collaboration with medical societies on computer-aided intervention	252 society sponsored fellow in-person training events in the U.S.
Economic validation	Real-world evidence of lowered total cost of care for providers	30%+ growth in hospitals engaged in custom hospital analytics
Digital and data	Help care providers harness their data to drive quadruple aim improvements	My Intuitive App launch US, Japan, EU

	Intuitive Ecosystem	In 2021
Systems Instruments and Accessories Regulatory	150+ 4th generation instruments & accessories supporting surgical procedures	8 I&A product launches

	Intuitive Ecosystem	In 2021
		 A sector IDE allabelistation
Training / Genesis	Continuously improving care team training and OR consulting	4,500+ trained surgeons;1,600+ Genesis engagements
		ayouur peenteviewed andles

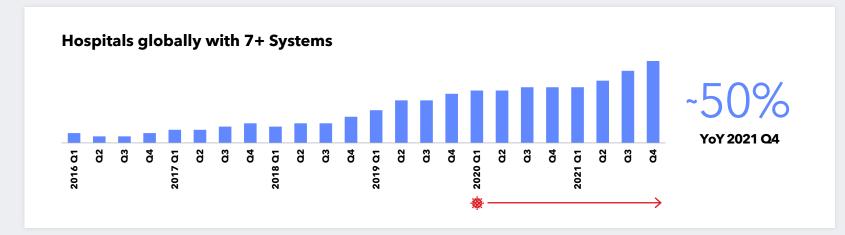
	Intuitive Ecosystem	In 2021
Academics and surgical societies Economic validation Digital and data	Real-world evidence of lowered total cost of care for providers	30%+ growth in hospitals engaged in custom hospital analytics

Fully committed customers are becoming more so

Phase 1 Adopt

Phase 2 Operationalize

Phase 3 Standardize IDNs globally with 20+ Systems ~29% YoY 2021 Q4 2021 Q1 **6** 2017 Q1 2019 Q1 2020 Q1 8 2016 Q1 B 62 64 G3 2018 Q1 6 G **6**4 6 6 8 63 G 64 D3 D3



Better diagnostics, evolution of care standards, and innovation improve long-term cancer survival rates

YX%

Average 5-year survival rate for all stages of **prostate cancer***

IX4

Average 5-year survival rate for all stages of **lung cancer***

* All stages of cancer included | Source: https://seer.cancer.gov/statfacts/html/prost.html

About Ion



Lung cancer incidence



China

Europe 300k+

Demand for Ion remains robust

lon procedures Ion installed base 129 2,950 11 2019 Q3 2019 Q3 2021 Q1 2021 Q1 Q4 (est) 2020 Q1 **6** 6 8 62 g 8 6 G 6 G 8 б 2020

PRECIsE clinical study preliminary results



Encouraging diagnostic yield for both smaller and larger nodules

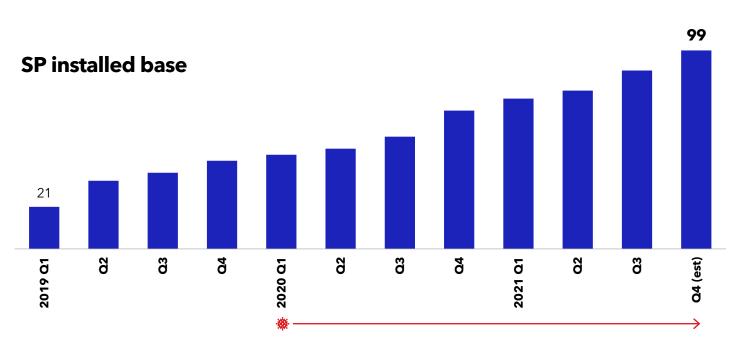
A strong safety profile: no serious adverse events reported in this subset of patients in the study

(est)

4

SP continued progression

56% 2021 SP Procedure Growth YoY



Single port studies

Colorectal IDE: Actively enrolling
Thoracic IDE: Enrollment in 2022

Trial descriptions available on clinicaltrials.gov





Clinical workflow & decision making



Intuitive Hub 80%+ growth in procedures recorded

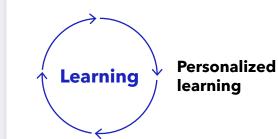


Iris 3D modeling

25%+ quarter-over-quarter growth in models delivered at pilot sites



Firefly® imaging system 50% growth in utilization





My Intuitive Launched in the U.S., Japan, Europe



SimNow® 50%+ growth in simulation utilization



Virtual collaboration 50% growth in remote case observations





Program analytics

30%+ growth in hospitals engaged in custom hospital analytics





Intuitive Hub

80%+ growth in procedures recorded




Iris 3D modeling

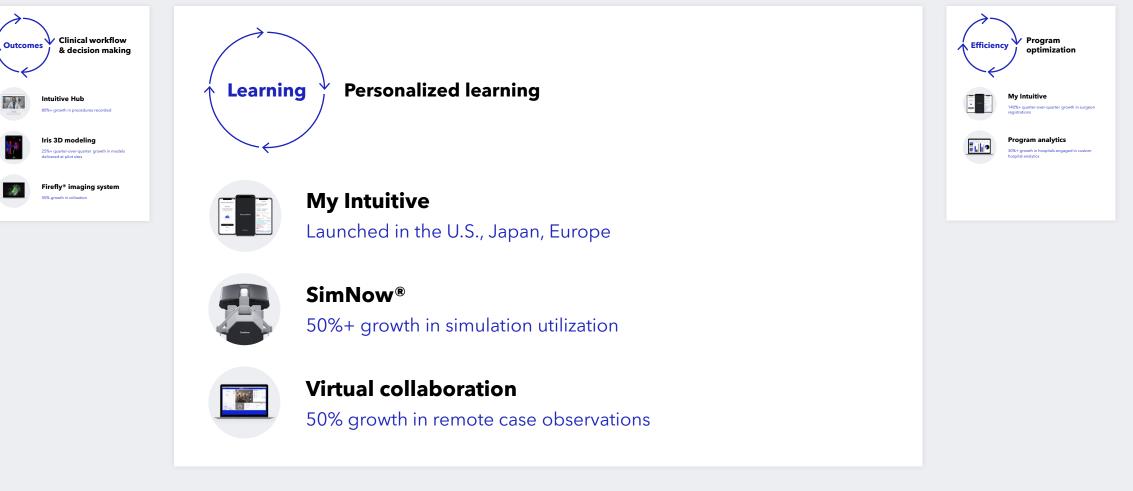
25%+ quarter-over-quarter growth in models delivered at pilot sites

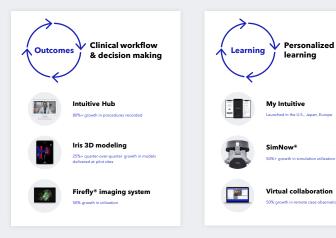


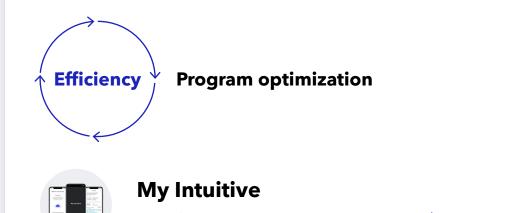
Firefly[®] imaging system

50% growth in utilization









140%+ quarter-over-quarter growth in surgeon registrations



Program analytics

30%+ growth in hospitals engaged in custom hospital analytics

Serving customers matters

We work to be more than a vendor.



NPS classification

World Class: **70+** Excellent: **50-69**

Good: **0-50**

Why?

Solutions deliver the quadruple aim

Da Vinci Xi case completion rate: 99.9%

Learning program innovation and excellence

Flexible capital acquisition models

Extended use instruments

Customer relief program

Custom hospital analytics

JD Power NPS Benchmark Study of U.S. customers

2022 Priorities

Accelerate access to and quality of MIS by continuing

Outstanding customer support in the face of pandemic disruption Execution in robotic and digital platforms for new indications and markets Diversified growth outside the U.S. beyond urology General surgery growth in the U.S.

INTUITIVE

intuitive.com